

SPRING ACTIVITY BOOK



NAME _____

CYCLE OF A PLANT


CUT OUT THE PICTURES BELOW AND PASTE THEM IN THE CORRECT ORDER TO SHOW THE CYCLE OF A PLANT.

FIRST, A SEED IS PLANTED IN SOIL.

NEXT, THE SEED STARTS TO GROW AND A SPROUT COMES OUT OF THE SOIL.


THEN, THE SPROUT GROWS INTO A PLANT WITH A FLOWER ON TOP.

LAST, THE FLOWER TURNS INTO A FRUIT OR SEED POD THAT CONTAINS NEW SEEDS FOR NEW PLANTS TO GROW.



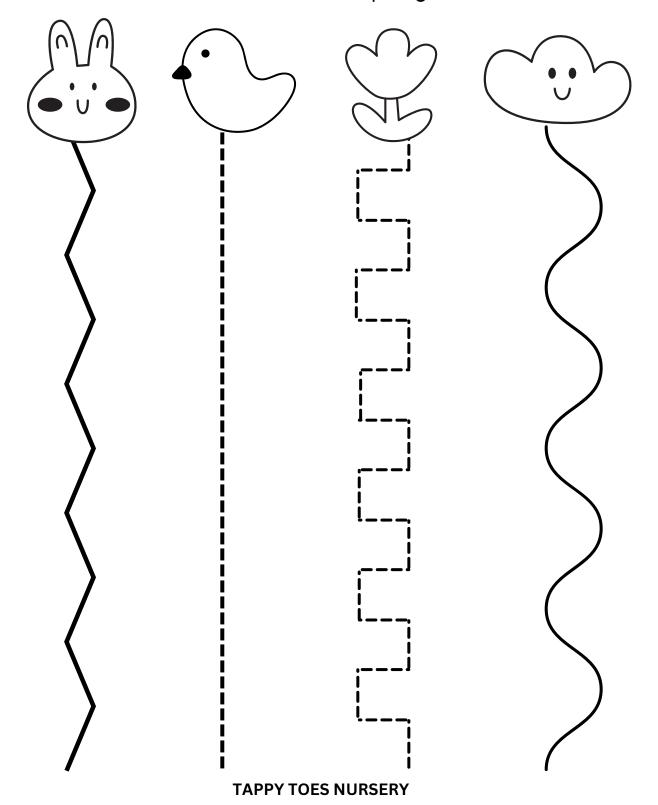







SPRING SCISSORS SKILLS

Carefully practice your scissors skill by cutting from the bottom to spring items.




SPRING COUNTING

Count the spring items and write the number in the box.




SPRING WHAT COMES NEXT?

Color, cut & paste the spring AB Patterns below to complete the patterns on the left.



SPRING Pre-Writing

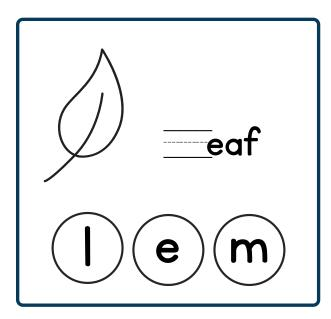
Help the frogs find the way to the worms.

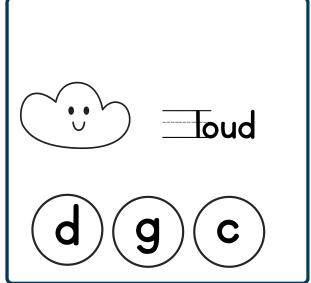


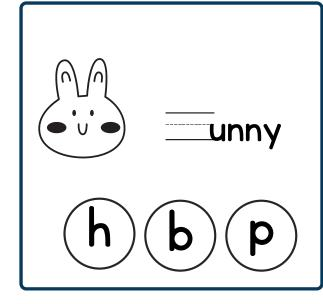
SPRING SPELLING


	_
Name:	Date:
N // I/VI F	17/115
	VAIL:

COLOR AND WRITE THE CORRECT LETTER THAT HAS THE BEGINNING SOUND OF EACH WORD.











SPRING COLORING

Color the correct number of spring items according to your color palette.




SPRING MAZE PUZZLE

Help the bunny to find the way through to the carrot.




IN SPRING, I CAN SEE GREEN FROG




IN SPRING, I CAN SEE PINK FLOWER

Color the picture below.




TAPPY TOES NURSERY

IN SPRING, I CAN SEE BLUE CLOUD



IN SPRING, I CAN SEE PURPLE BUNNY



IN SPRING, I CAN SEE RED MUSHROOM

